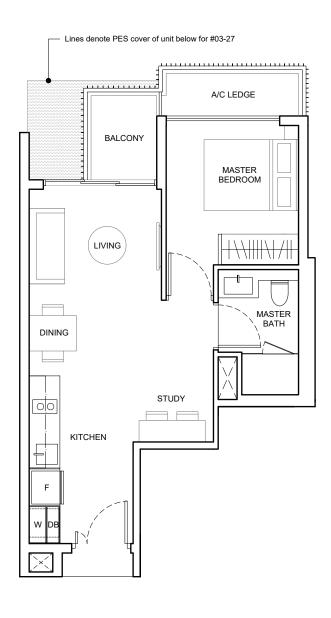
#### **TYPE A1**

48 sq m / 517 sq ft

Block 15

#03-27 to #12-27

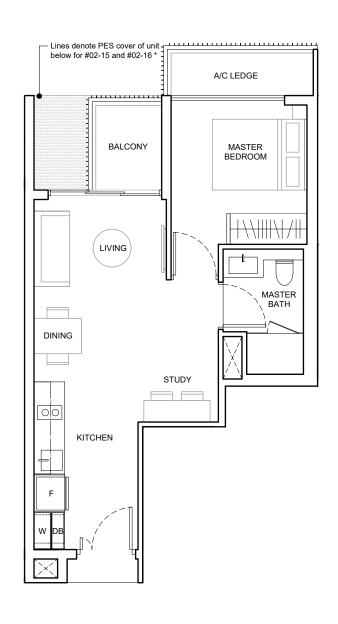


#### **TYPE A2**

48 sq m / 517 sq ft

Block 9B

#02-15 to #12-15 #02-16 \* to #12-16 \*

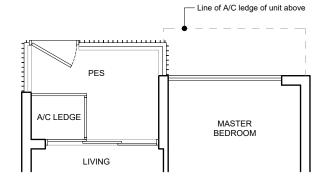


### TYPE A1(p)

48 sq m / 517 sq ft

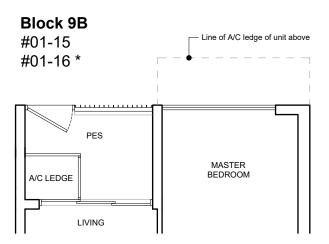
#### Block 15

#02-27



### TYPE A2(p)

47 sq m / 506 sq ft





\* Mirror Image

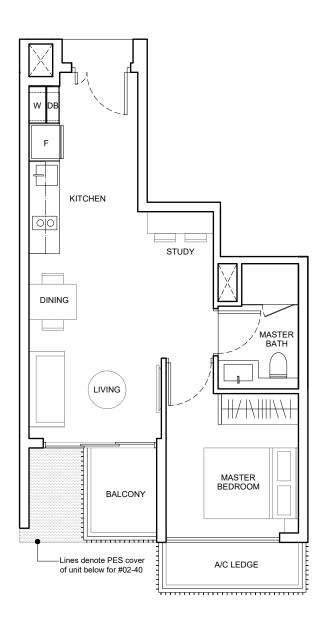


#### **TYPE A3**

48 sq m / 517 sq ft

Block 19

#02-40 to #11-40

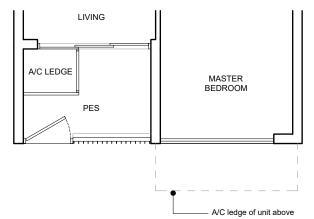


### TYPE A3(p)

47 sq m / 506 sq ft

#### Block 19

#01-40

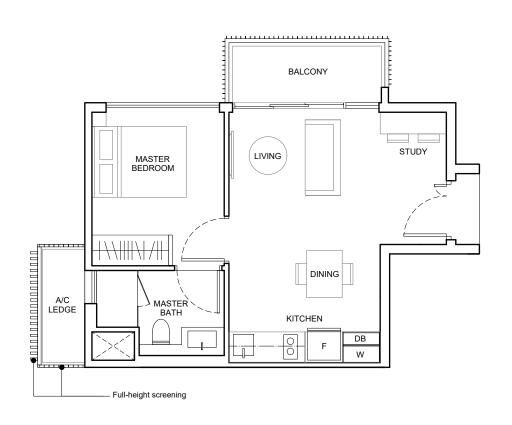


#### **TYPE A4**

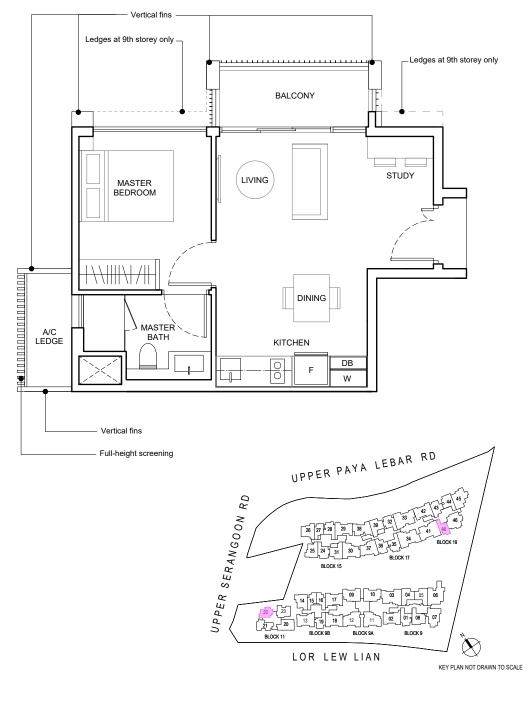
47 sq m / 506 sq ft

Block 11

#02-22 to #08-22



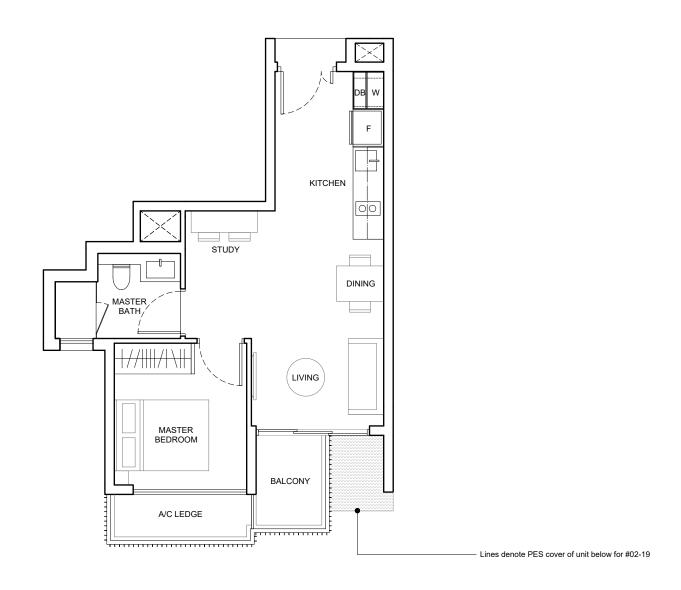
Block 11 #09-22 to #12-22

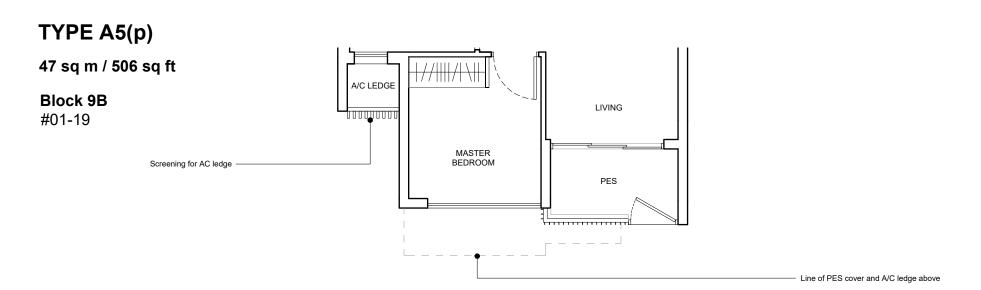


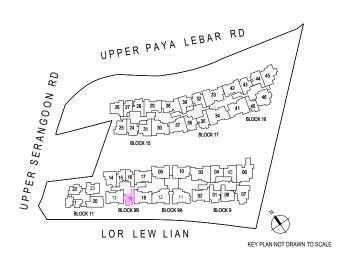
#### **TYPE A5**

48 sq m / 517 sq ft

**Block 9B** #02-19 to #12-19







#### TYPE B1

### TYPE B1(d)

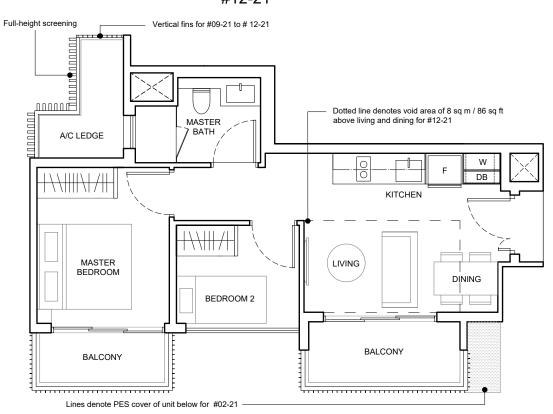
#### 56 sq m / 603 sq ft

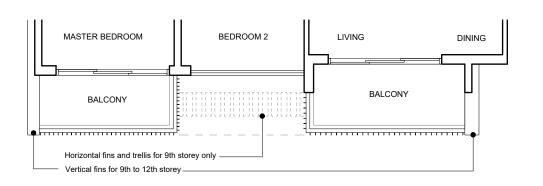
#### 64 sq m / 689 sq ft

#### Block 11 #02-21 to #11-21

Including void area of 8 sq m / 86 sq ft above living and dining Approximate 4.1m floor to ceiling height at living and dining

#### Block 11 #12-21

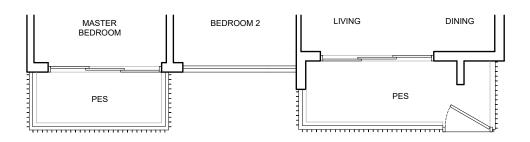




### TYPE B1(p)

57 sq m / 614 sq ft

#### Block 11 #01-21



\* Mirror Image

### **TYPE B2**

#### 59 sq m / 635 sq ft

### Block 17

#02-36 to #11-36

#### Block 19

#03-43 \* to #11-43 \*

### TYPE B2(d)

#### 70 sq m / 753 sq ft

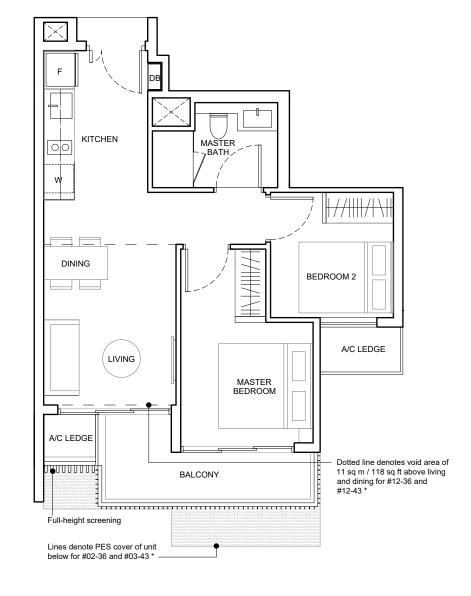
Including void area of 11 sq m / 118 sq ft above living and dining Approximate 4.1m floor to ceiling height at living and dining

Block 17

#12-36

Block 19

#12-43 \*



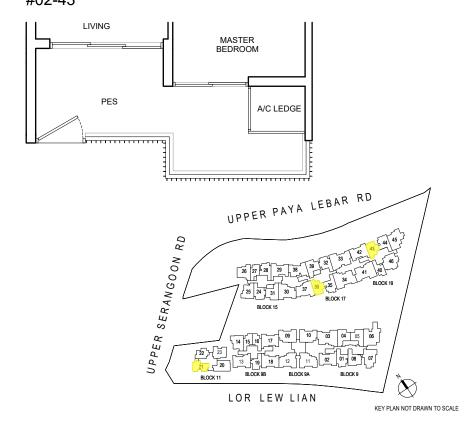
### TYPE B2(p)

62 sq m / 667 sq ft

Block 17

#01-36

Block 19 #02-43 \*



### TYPE B3(p)

65 sq m / 700sq ft

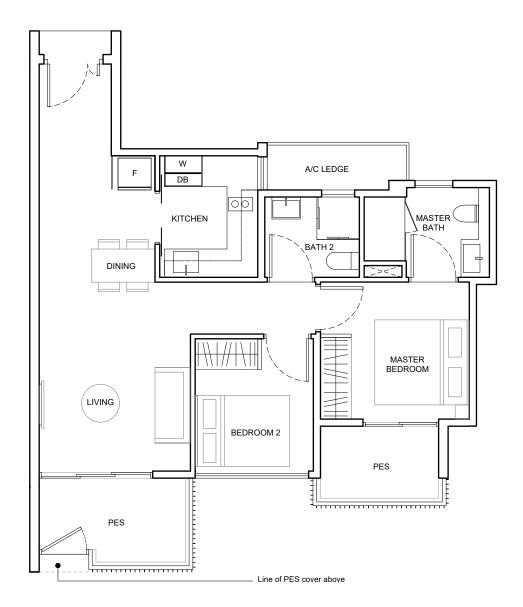
**Block 9A** #01-09 \* #01-10

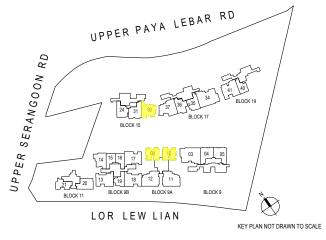
### TYPE B4(p)

76 sq m / 818 sq ft

**Block 15** #01-30







1ST STOREY SITE PLAN

<sup>\*</sup> Mirror Image

#### **TYPE BS1**

59 sq m / 635 sq ft

Block 15 #02-24 to #11-24 Block 17

#03-32 to #11-32

## TYPE BS1(d)

70 sq m / 753 sq ft

Including void area of 11 sq m / 118 sq ft above living and dining Approximate 4.10m floor to ceiling height at living and dining

Block 15 #12-24 Block 17

#12-32

#### **TYPE BS2**

62 sq m / 667 sq ft

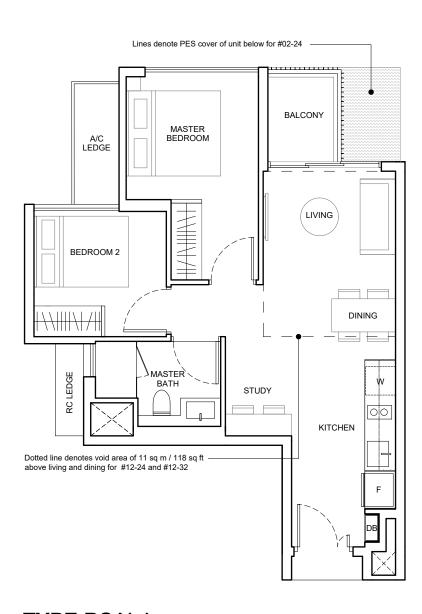
Block 19 #03-44 to #11-44

### TYPE BS2(d)

73 sq m / 786 sq ft

Including void area of 11 sq m / 118 sq ft above living and dining Approximate 4.10m floor to ceiling height at living and dining

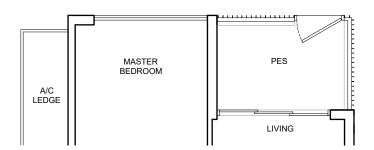
Block 19 #12-44

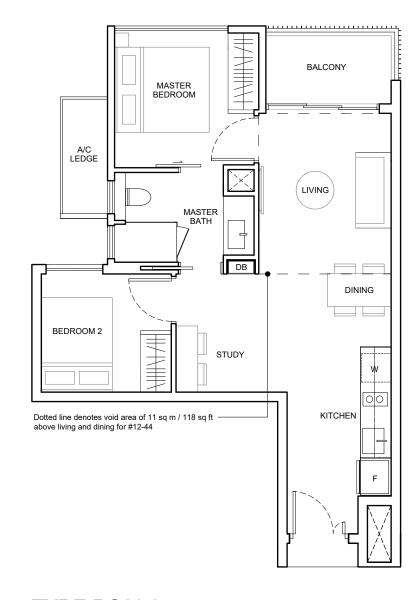


### TYPE BS1(p)

62 sq m / 667 sq ft

**Block 15** #01-24

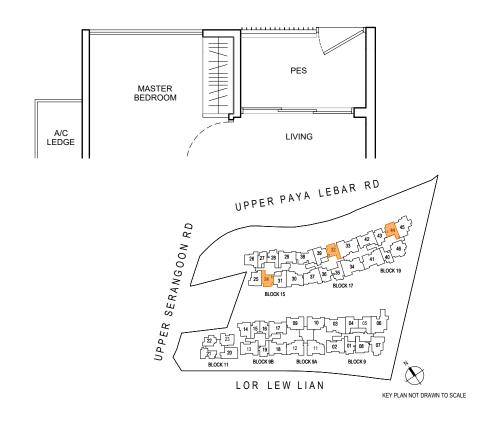




### TYPE BS2(p)

62 sq m / 667 sq ft

Block 19 #02-44



#### **TYPE BS2a**

61 sq m / 657 sq ft

Block 9

#03-01 to #11-01

**Block 17** #02-35 to #11-35 \*

### TYPE BS2a(d)

72 sq m / 775 sq ft

Including void area of 11 sq m / 118 sq ft above living and dining Approximate 4.10m floor to ceiling height at living and dining

**Block 9** #12-01

#### **TYPE BS2b**

62 sq m / 667 sq ft

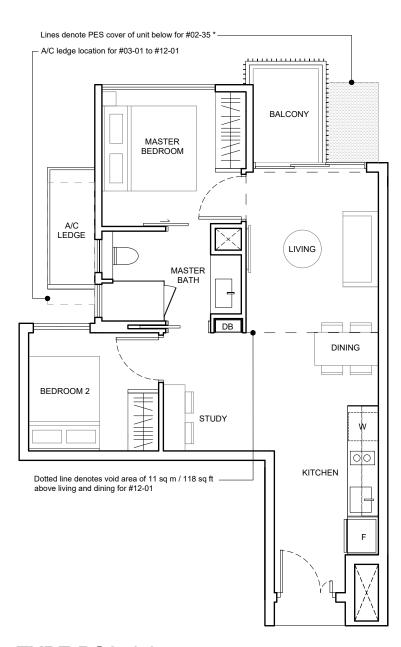
Block 15 #03-28 to #11-28

### TYPE BS2b(d)

73 sq m / 786 sq ft

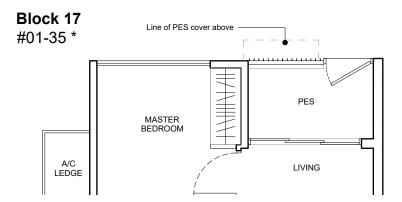
Including void area of 11 sq m / 118 sq ft above living and dining Approximate 4.10m floor to ceiling height at living and dining

Block 15 #12-28

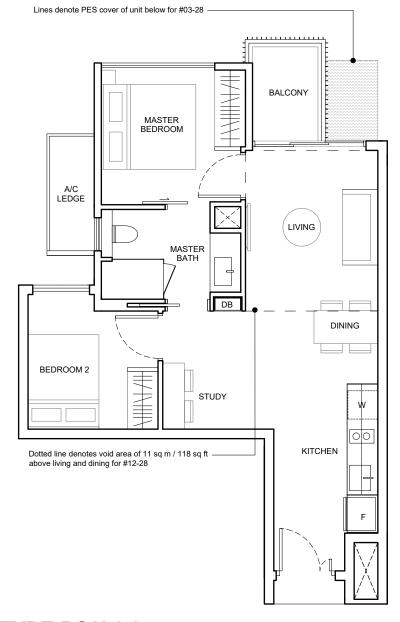


#### TYPE BS2a(p)

62 sq m / 667 sq ft

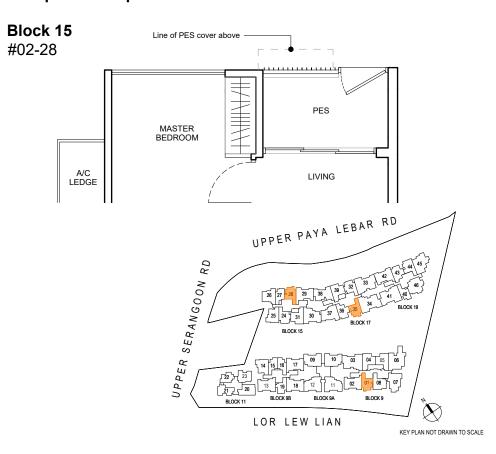


\* Mirror Image



#### TYPE BS2b(p)

63 sq m / 678 sq ft



#### **TYPE BS3**

61 sq m / 657 sq ft

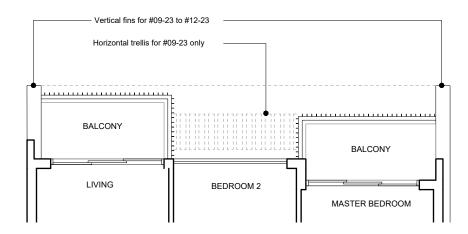
Block 11 #02-23 to #11-23

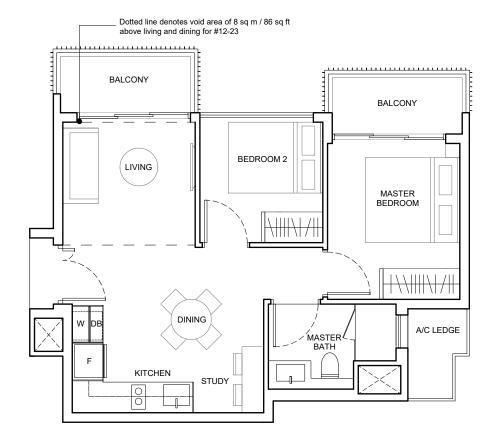
### TYPE BS3(d)

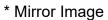
#### 69 sq m / 743 sq ft

Including void area of 8 sq m / 86 sq ft above living and dining Approximate 4.10m floor to ceiling height at living and dining

**Block 11** #12-23









## 2-BEDROOM + STUDY (PREMIUM)

#### **TYPE BP1**

68 sq m / 732 sq ft

**Block 9B** 

#02-14 to #11-14

Block 15

#03-25 \* to #11-25 \*

### TYPE BP1(d)

81 sq m / 872 sq ft

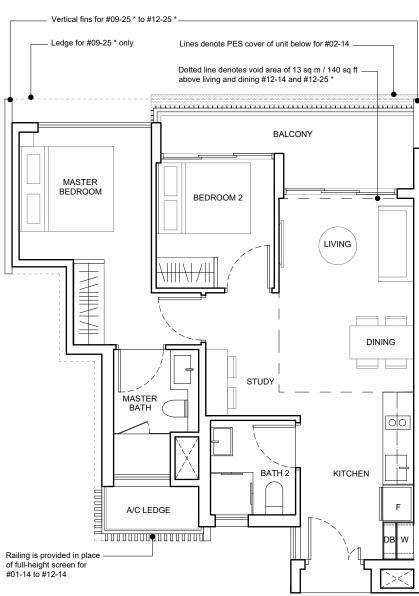
Including void area of 13 sq m / 140 sq ft above living and dining Approximate 4.10m floor to ceiling height at living and dining

Block 9B

#12-14

Block 15

#12-25 \*

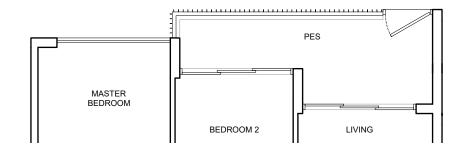


### TYPE BP1(p)

69 sq m / 743 sq ft

**Block 9B** 

#01-14



#### **TYPE BP2**

67 sq m / 721 sq ft

#### Block 9

#02-04 \* to #11-04 \* #02-05 to #11-05

Block 15

#02-31 \* to #11-31 \*

Block 17

#03-39 \* to #11-39 \*

### TYPE BP2(d)

#### 78 sq m / 840 sq ft

Including void area of 11 sq m / 118 sq ft above living and dining Approximate 4.10m floor to ceiling height at living and dining

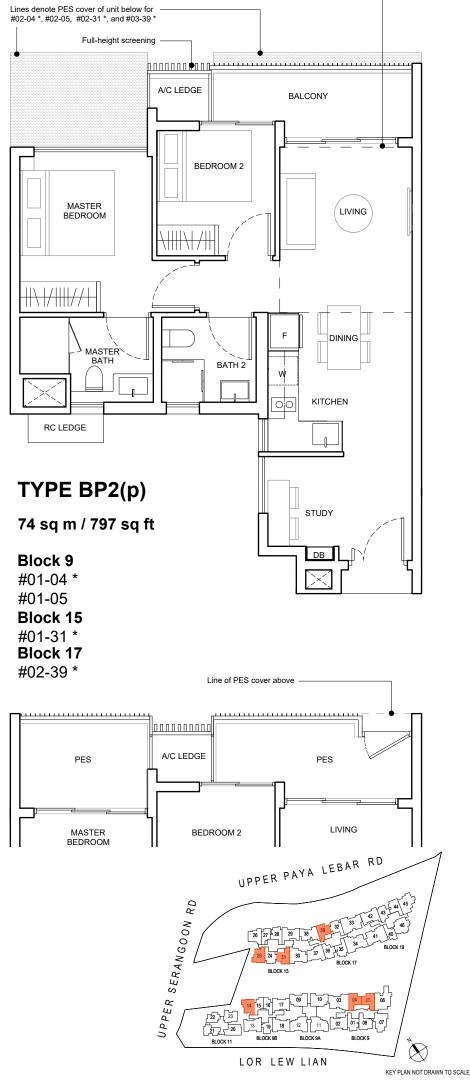
Block 9

#12-04 \*

Block 15

#12-31 \*

Block 17 #12-39 \* living and dining for #12-04 \*, #12-31 \*, and #12-39



<sup>\*</sup> Mirror Image

# 2-BEDROOM + STUDY (PREMIUM)

**TYPE BP3** 

68 sq m / 732 sq ft

Block 15 #03-26 to #08-26 **TYPE BP3a** 

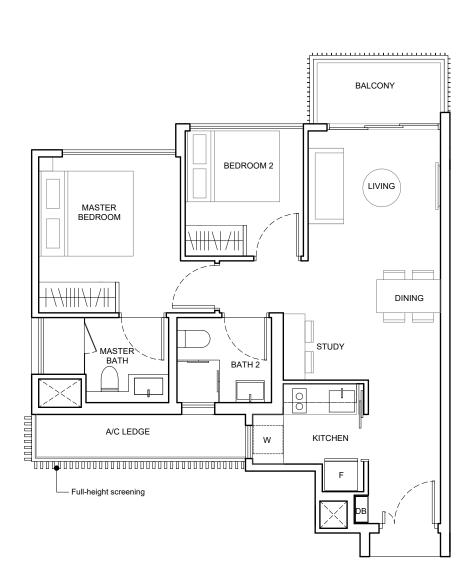
72 sq m / 775 sq ft

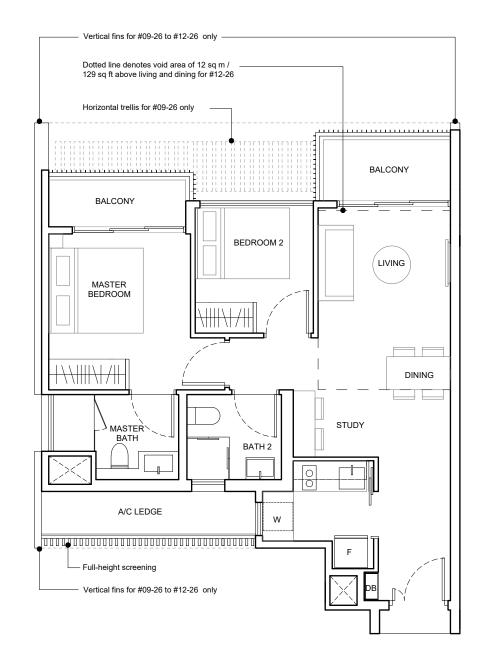
Block 15 #09-26 to #11-26 TYPE BP3a(d)

84 sq m / 904 sq ft

Including void area of 12 sq m / 129 sq ft above living and dining Approximate 4.10m floor to ceiling height at living and dining

Block 15 #12-26







# 2-BEDROOM + STUDY (PREMIUM)

**TYPE BP4** 

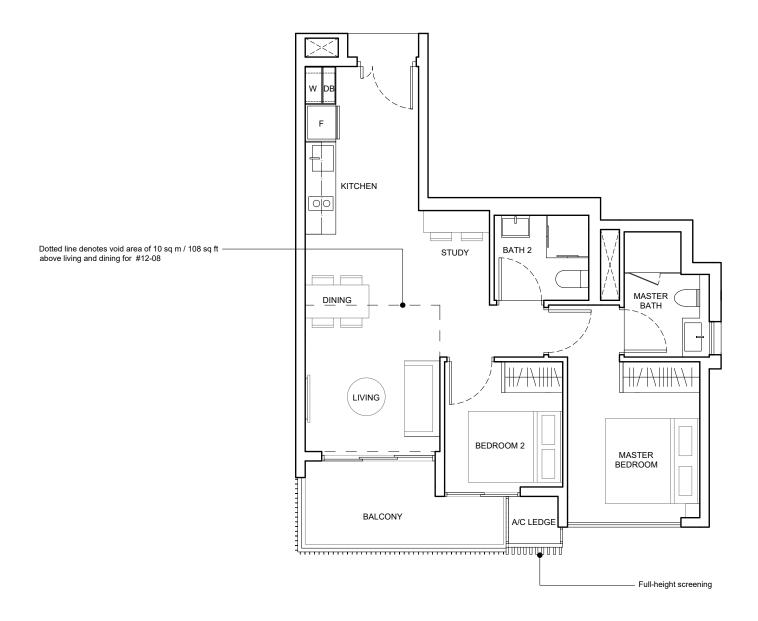
69 sq m / 743 sq ft

Block 9 #03-08 to #11-08 TYPE BP4(d)

79 sq m / 850 sq ft

Including void area of 10 sq m / 108 sq ft above living and dining Approximate 4.10m floor to ceiling height at living and dining

**Block 9** #12-08





#### TYPE C1

70 sq m / 753 sq ft

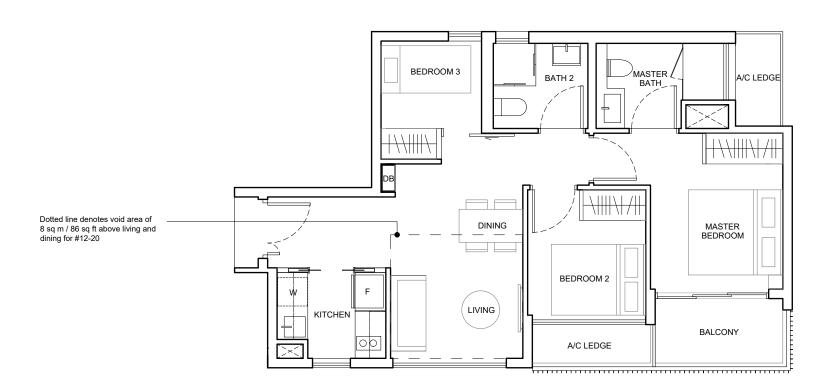
Block 11 #02-20 to #11-20

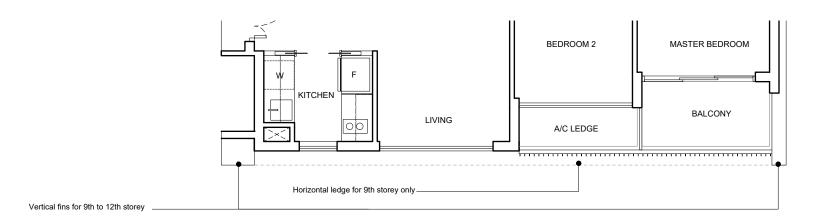
### TYPE C1(d)

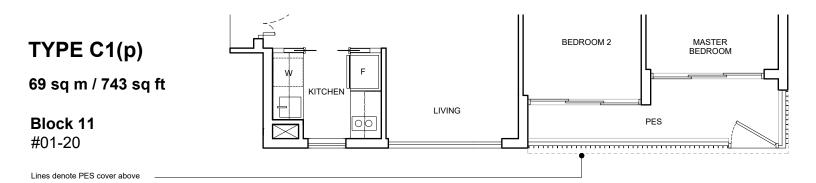
#### 78 sq m / 840 sq ft

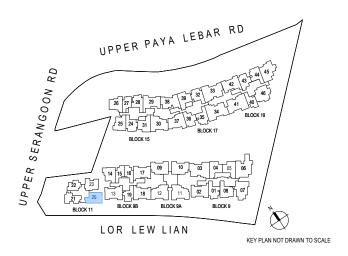
Including void area of 8 sq m / 86 sq ft above living and dining Approximate 4.10m floor to ceiling height at living and dining

**Block 11** #12-20









#### **TYPE C2**

84 sq m / 904 sq ft

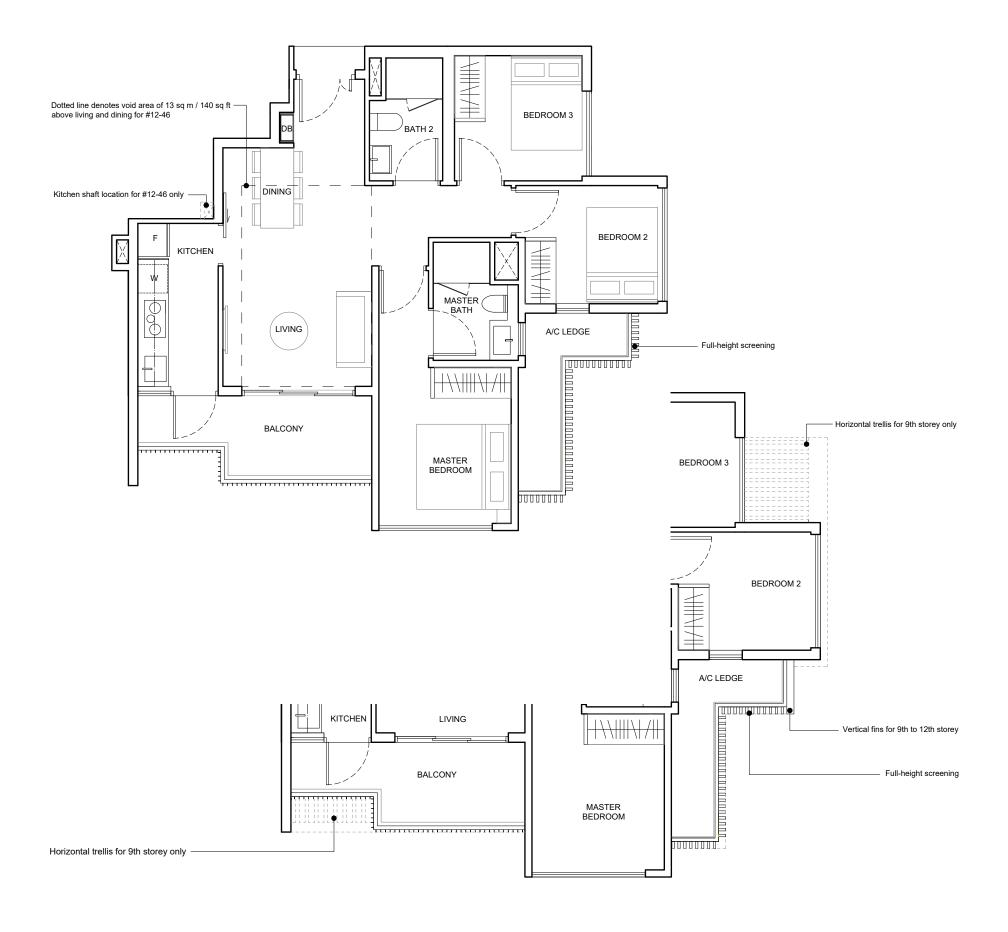
Block 19 #03-46 to #11-46

### TYPE C2(d)

#### 97 sq m / 1044 sq ft

Including void area of 13 sq m / 140 sq ft above living and dining Approximate 4.10m floor to ceiling height at living and dining

**Block 19** #12-46





#### **TYPE C3**

84 sq m / 904 sq ft

Block 9A

#02-09 \* to #11-09 \* #02-10 to #11-10

### TYPE C3(d)

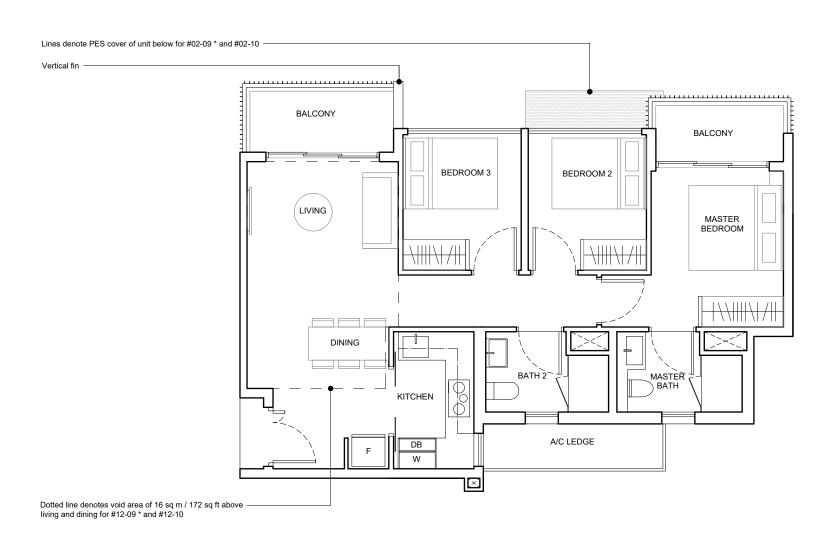
100 sq m / 1076 sq ft

Including void area of 16 sq m / 172 sq ft above living and dining Approximate 4.10m floor to ceiling height at living and dining

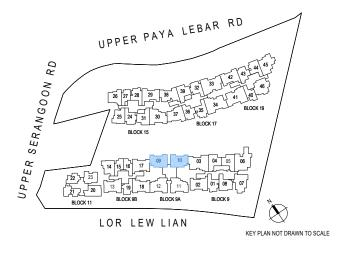
**Block 9A** 

#12-09 \*

#12-10



\* Mirror Image



#### **TYPE C4**

**Block 9B** 

#02-13, #02-18 \*

#04-13, #04-18 \* #06-13, #06-18 \*

#08-13, #08-18 \*

#10-13, #10-18 \*

#### 85 sq m / 915 sq ft

### TYPE C4(d)

#### 99 sq m / 1066 sq ft

Including void area of 14 sq m / 151 sq ft above living and dining Approximate 4.10m floor to ceiling height at living and dining

BALCONY

#### Block 9B



BEDROOM 3

Lines denote PES cover of unit below for Vertical & horizontal fins Trellis below #02-13 and #02-18 \*

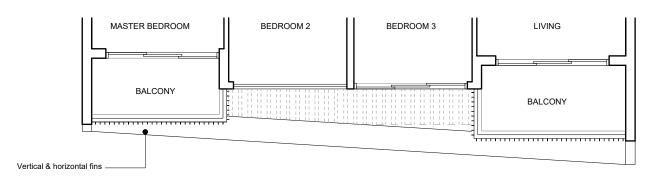
BEDROOM 2

BALCONY

#### **Block 9B**

#03-13, #03-18 \* #05-13, #05-18 \* #07-13, #07-18 \* #09-13, #09-18 \*

#11-13, #11-18 \*



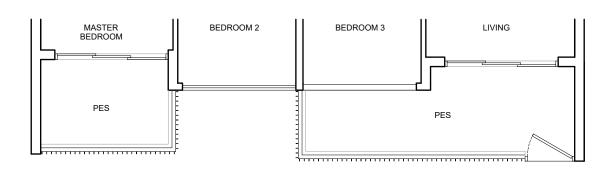
### TYPE C4(p)

92 sqm / 990 sq ft

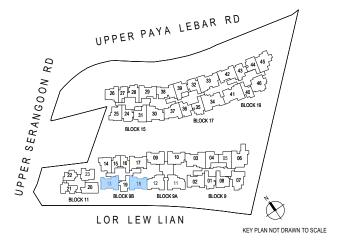
#### **Block 9B**

#01-13

#01-18 \*



\* Mirror Image



#### **TYPE C5**

85 sq m / 915 sq ft

#### Block 9

#04-02, #06-02, #08-02, #10-02

#### **Block 9B**

#02-17, #04-17, #06,17, #08-17, #10-17

#### Block 19

#04-42 \*, #06-42 \*, #08-42 \*, #10-42 \*

#### Block 9

#03-02, #05-02, #07-02, #09-02, #11-02

#### Block 9B

#03-17, #05-17, #07-17, #09-17, #11-17

#### Block 19

#03-42 \*, #05-42 \*, #07-42 \*, #09-42 \* #11-42 \*

#### TYPE C5(p)

92 sq m / 990 sq ft

**Block 9B** #01-17 **Block 19** #02-42 \*

#### \* Mirror Image

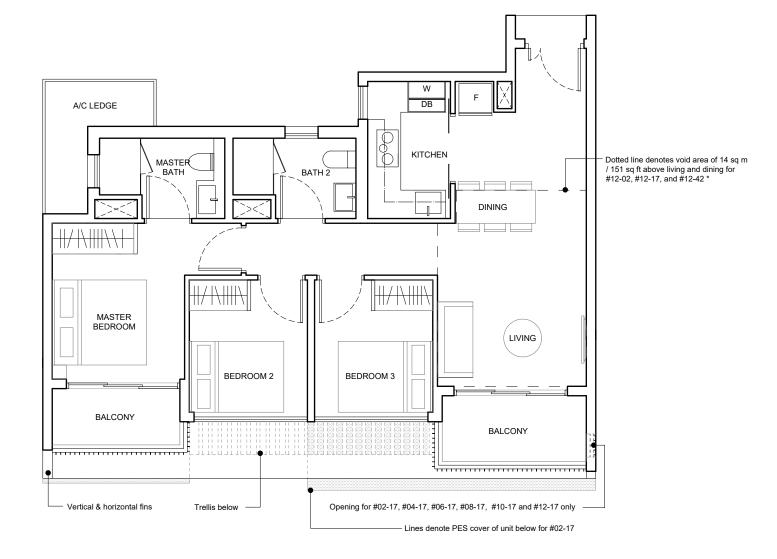
### TYPE C5(d)

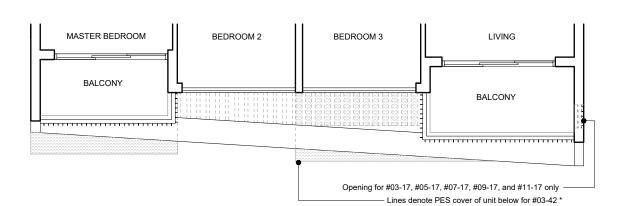
#### 99 sq m / 1066 sq ft

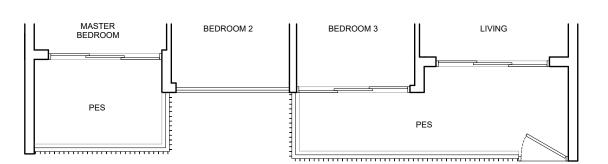
Including void area of 14 sq m / 151 sq ft above living and dining Approximate 4.10m floor to ceiling height at living and dining

Block 9 Block 9B Block 19

#12-02 #12-17 #12-42 \*









**TYPE C6** 

86 sq m / 926 sq ft

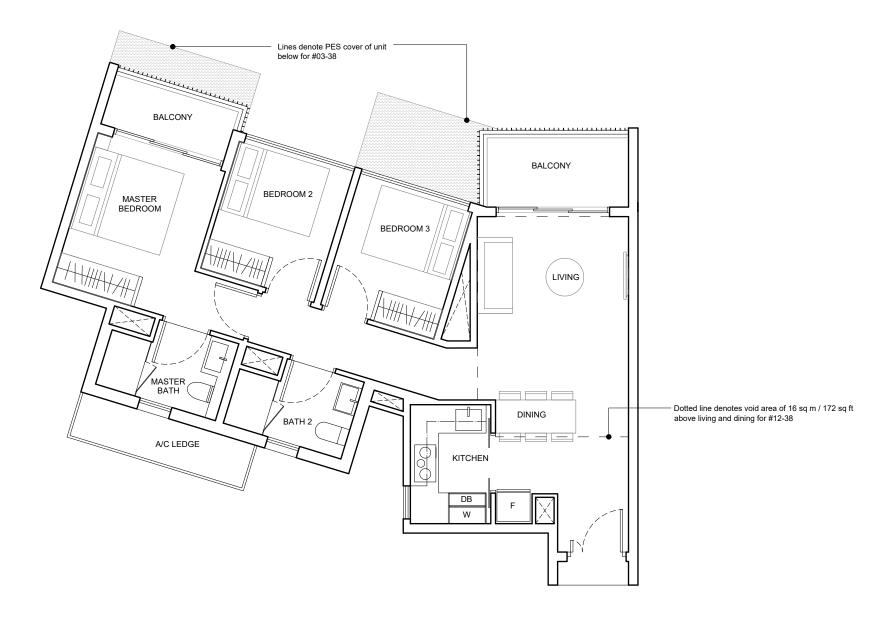
Block 17 #03-38 to #11-38

### TYPE C6(d)

102 sq m / 1098 sq ft

Including void area of 16 sq m / 172 sq ft above living and dining Approximate 4.10m floor to ceiling height at living and dining

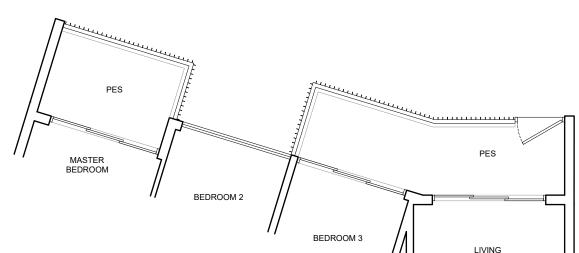
**Block 17** #12-38

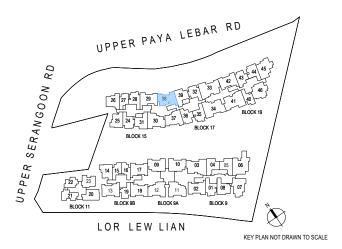


TYPE C6(p)

92 sq m / 990 sq ft

**Block 17** #02-38





#### **TYPE C7**

87 sq m / 936 sq ft

**Block 9** #03-07 to #11-07

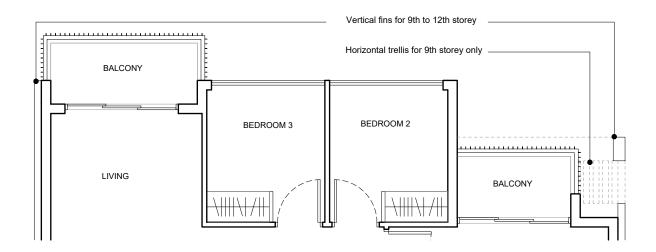
### TYPE C7(d)

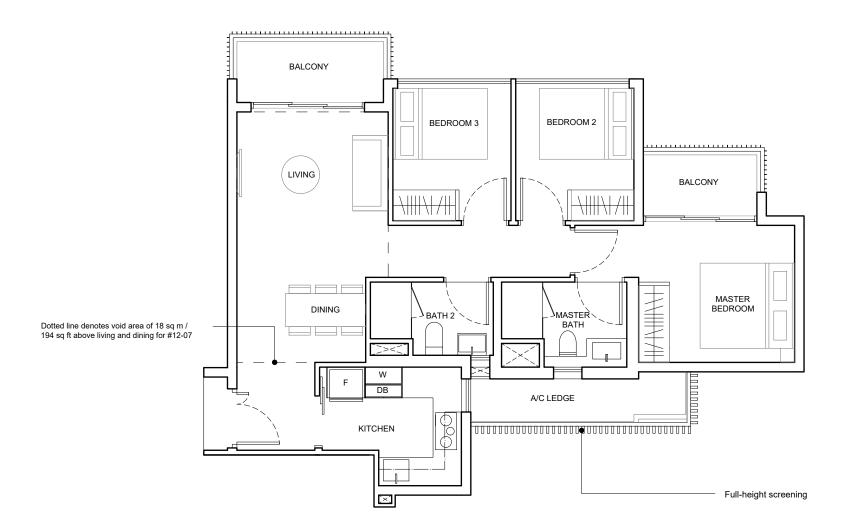
#### 105 sq m / 1130 sq ft

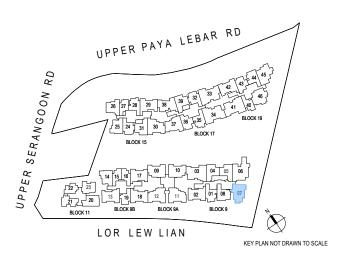
Including void area of 18 sq m / 194 sq ft above living and dining Approximate 4.10m floor to ceiling height at living and dining

#### Block 9

#12-07





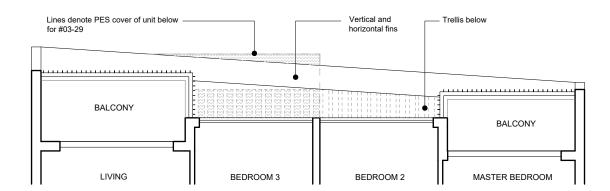


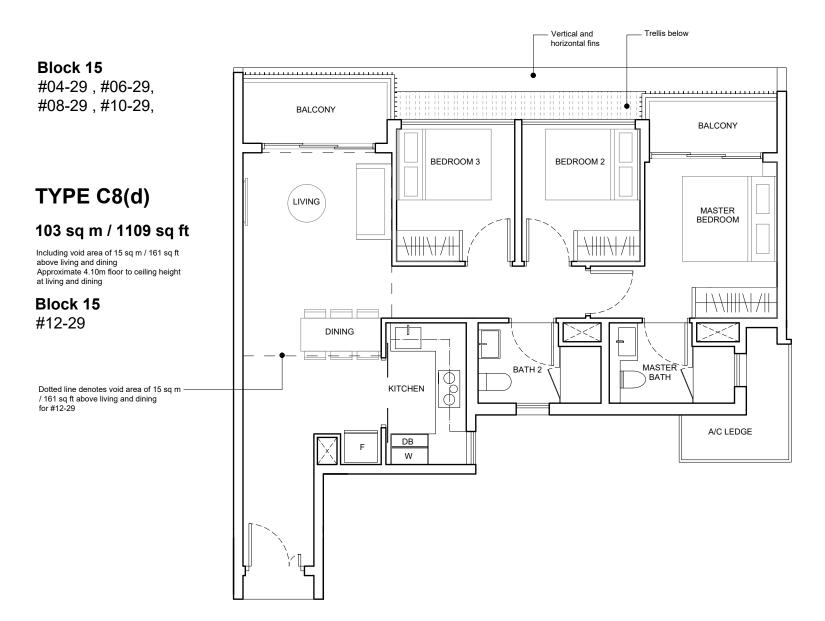
#### **TYPE C8**

88 sq m / 947 sq ft

#### Block 15

#03-29, #05-29, #07-29, #09-29, #11-29

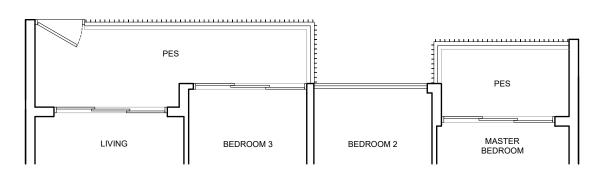


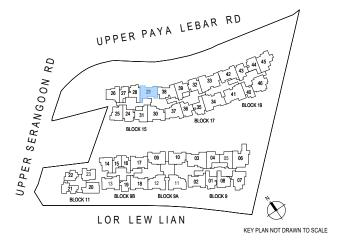


### TYPE C8(p)

93 sq m / 1001 sq ft

#### Block 15 #02-29





**TYPE CP1** 

90 sq m / 969 sq ft

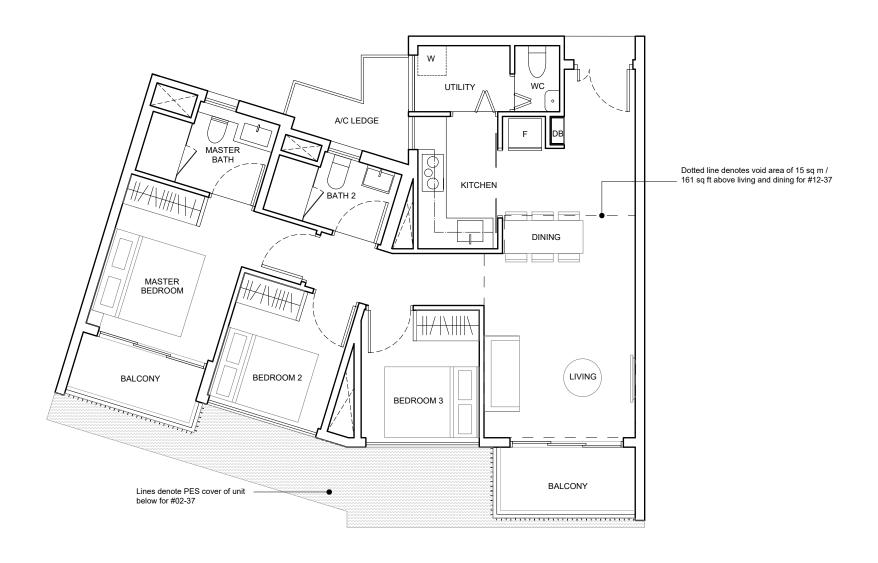
Block 17 #02-37 to #11-37

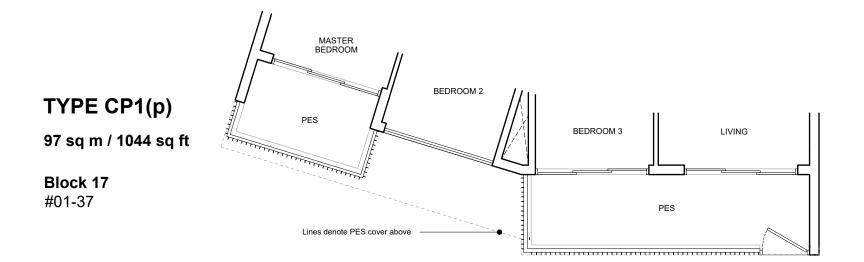
### TYPE CP1(d)

105 sq m / 1130 sq ft

Including void area of 15 sq m / 161 sq ft above living and dining Approximate 4.10m floor to ceiling height at living and dining

**Block 17** #12-37







#### **TYPE CP2**

91 sq m / 980 sq ft

**Block 9A** #02-11 to #11-11 #02-12 \* to #11-12 \*

### TYPE CP2(d)

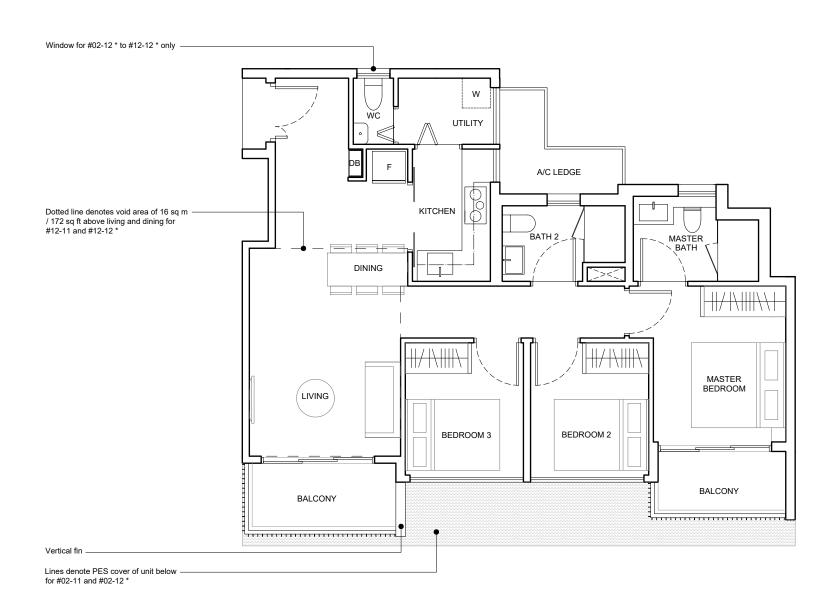
107 sq m / 1152 sq ft

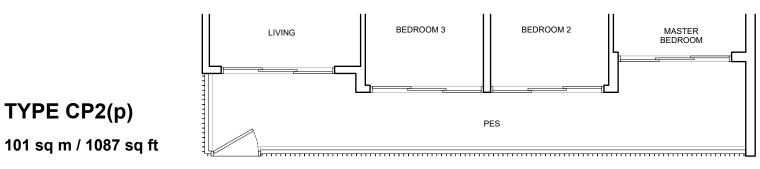
Including void area of 16 sq m / 117 sq ft above living and dining Approximate 4.10m floor to ceiling height at living and dining

#### **Block 9A**

#12-11

#12-12 \*





## Block 9A

#01-11

#01-12 \*

\* Mirror Image



1ST STOREY SITE PLAN

#### **TYPE CP3**

92 sq m / 990 sq ft

**Block 15** #02-30, #04-30 #06-30, #08-30 #10-30

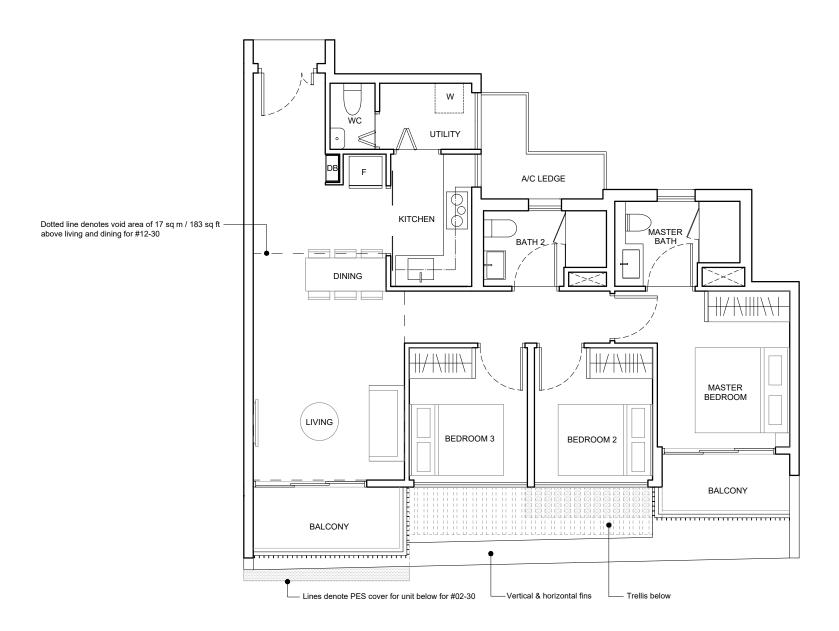
### TYPE CP3(d)

#### 109 sq m / 1173 sq ft

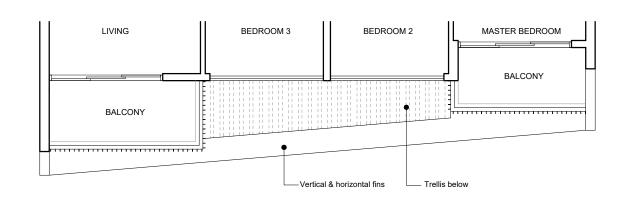
Including void area of 17 sq m / 183 sq ft above living and dining Approximate 4.10m floor to ceiling height at living and dining

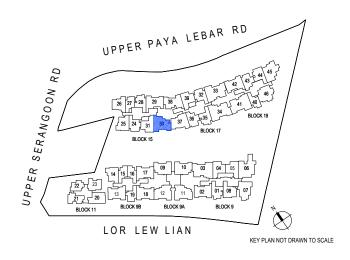
### Block 15

#12-30



#### **Block 15** #03-30, #05-30 #07-30, #09-30 #11-30





#### **TYPE CP4**

95 sq m / 1023 sq ft

Block 19

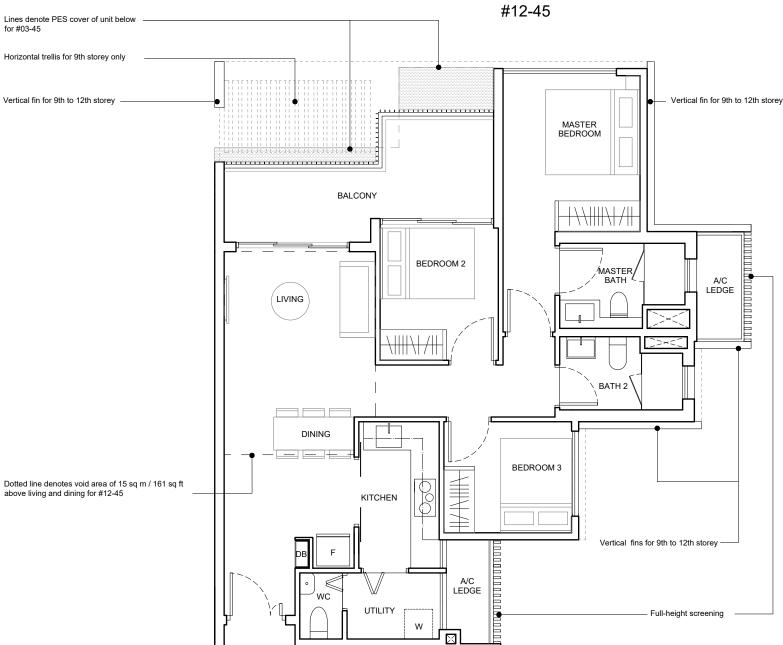
#03-45 to #11-45

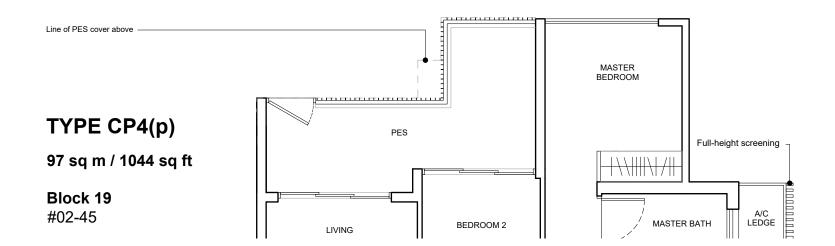
### TYPE CP4(d)

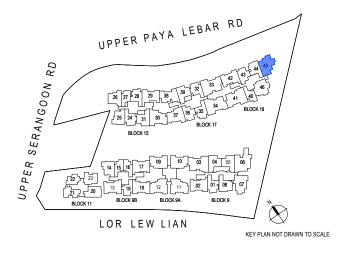
110 sq m / 1184 sq ft

Including void area of 15 sq m / 161 sq ft above living and dining Approximate 4.10m floor to ceiling height at living and dining

### Block 19



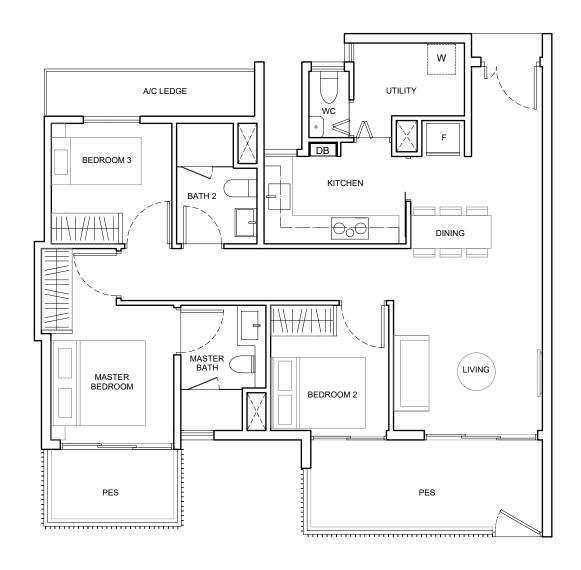


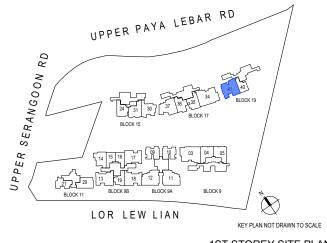


### TYPE CP5(p)

99 sq m / 1066 sq ft

**Block 19** #01-41



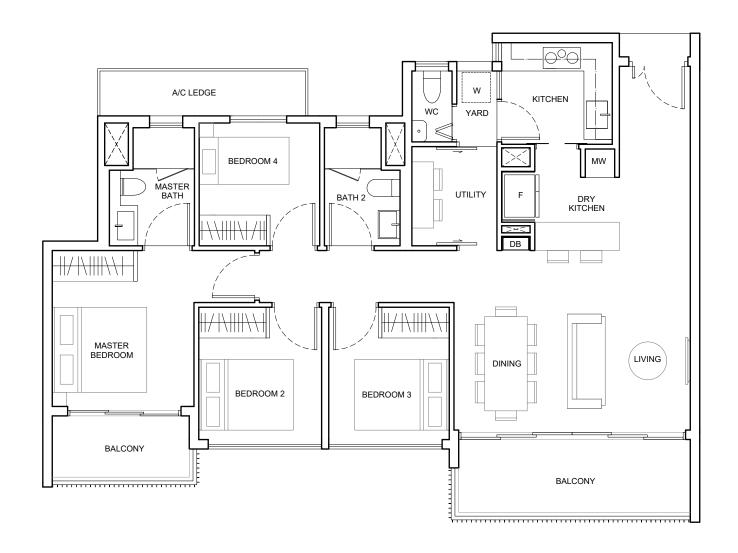


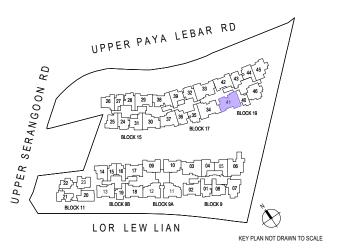
1ST STOREY SITE PLAN

#### TYPE D1

115 sq m / 1238 sq ft

Block 19 #02-41 to #11-41





#### **TYPE D2**

116 sq m / 1249 sq ft

Block 9 #02-03 to #11-03

Block 17

#02-34 to #11-34

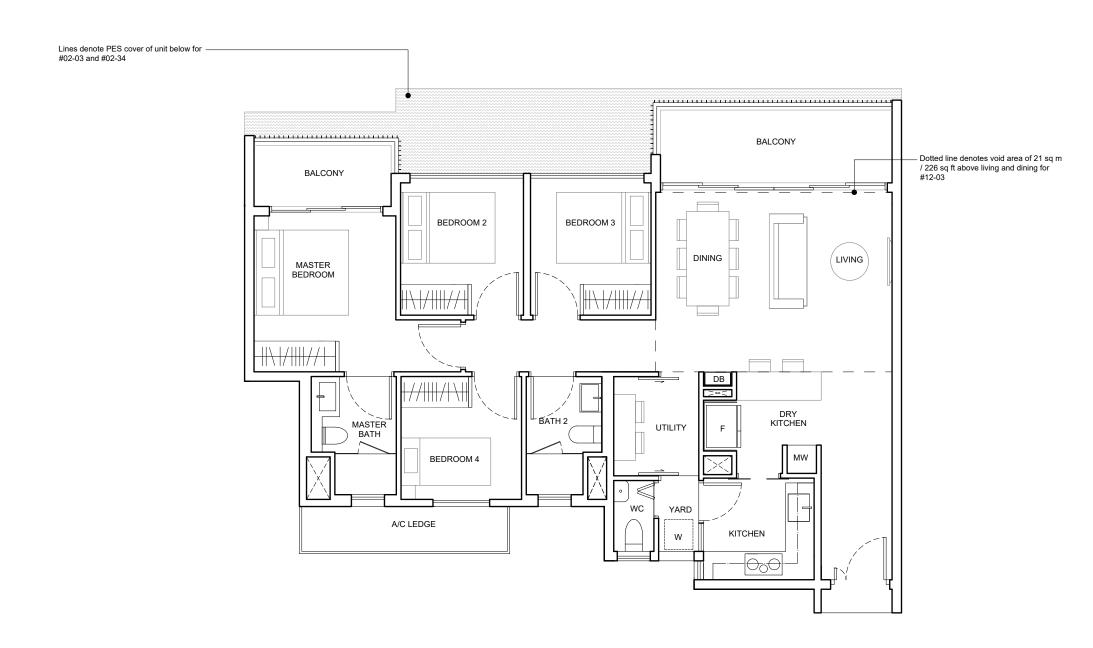
### TYPE D2(d)

#### 137 sq m / 1475 sq ft

Including void area of 21 sq m / 226 sq ft above living and dining Approximate 4.10m floor to ceiling height at living and dining

#### Block 9

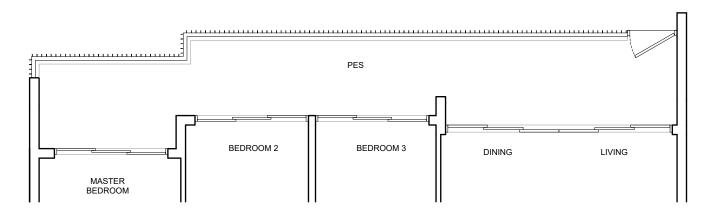
#12-03

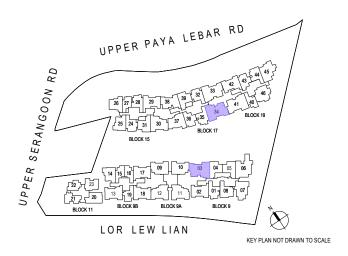


### TYPE D2(p)

129 sq m / 1389 sq ft

**Block 9** #01-03 **Block 17** #01-34





#### **TYPE D2a**

116 sq m / 1249 sq ft

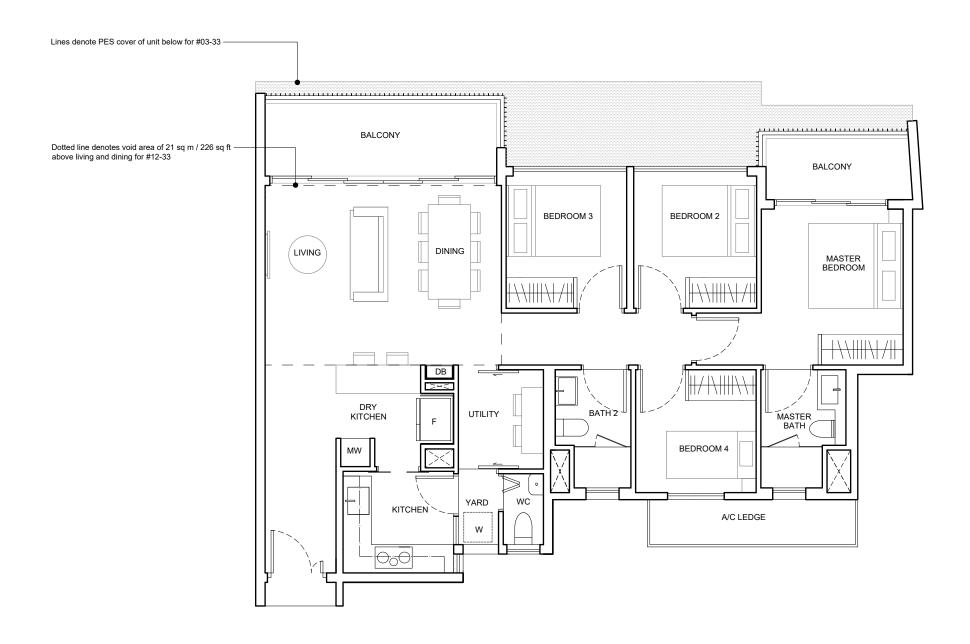
**Block 17** #03-33 to #11-33

### TYPE D2a(d)

137 sq m / 1475 sq ft

Including void area of 21 sq m / 226 sq ft above living and dining Approximate 4.10m floor to ceiling height at living and dining

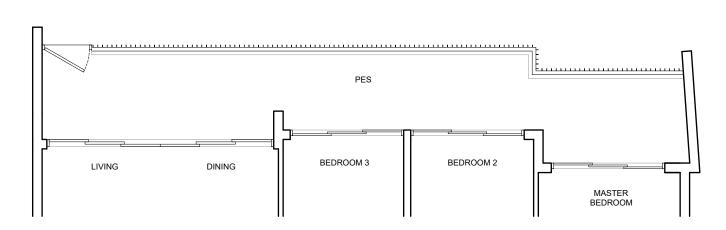
Block 17 #12-33

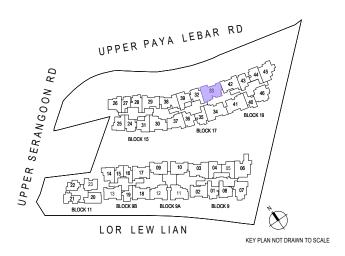


### TYPE D2a(p)

129 sq m / 1389 sq ft

**Block 17** #02-33



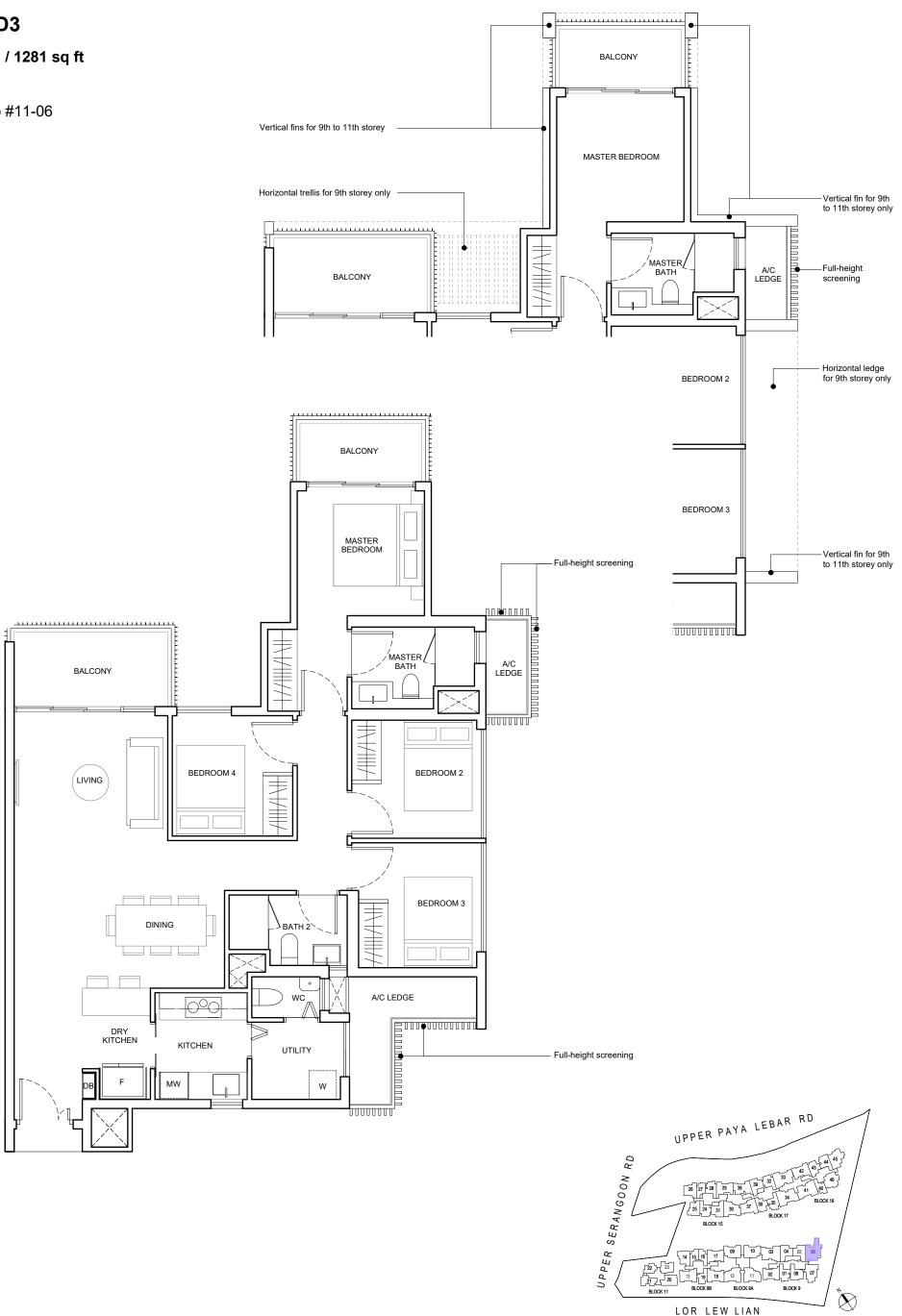


#### TYPE D3

119 sq m / 1281 sq ft

Block 9

#03-06 to #11-06



KEY PLAN NOT DRAWN TO SCALE

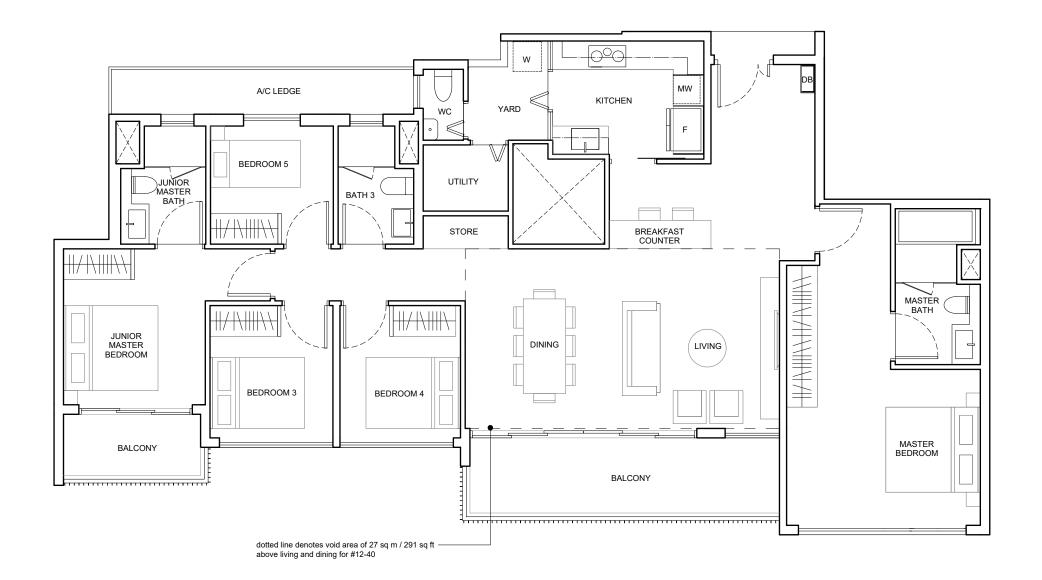
# **PENTHOUSE (5-BEDROOM)**

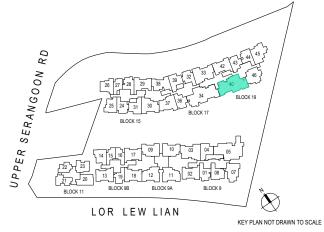
#### **TYPE PH1**

190 sq m / 2045 sq ft

Including void area of 27 sq m / 291 sq ft above living and dining Approximate 4.10m floor to ceiling height at living and dining

Block 19 #12-40





12TH STOREY SITE PLAN

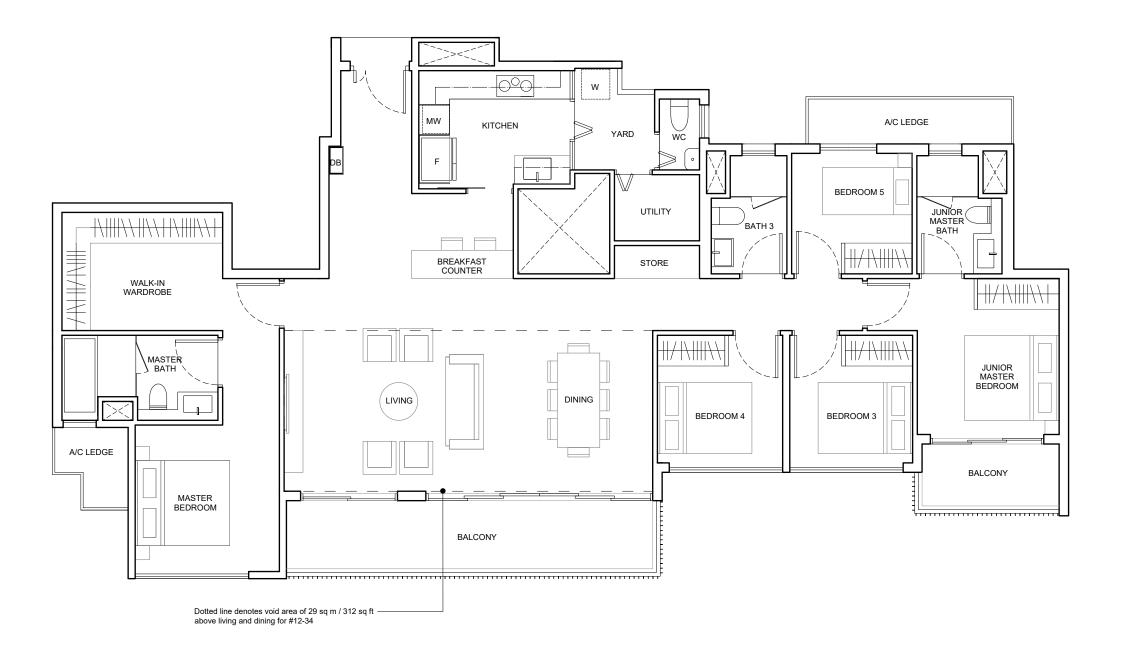
# **PENTHOUSE (5-BEDROOM)**

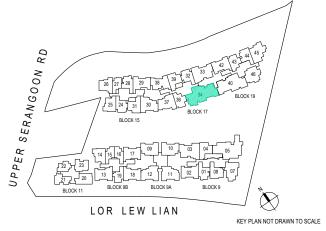
#### **TYPE PH2**

#### 203 sq m / 2185 sq ft

Including void area of 29 sq m / 312 sq ft above living and dining Approximate 4.10m floor to ceiling height at living and dining

Block 17 #12-34





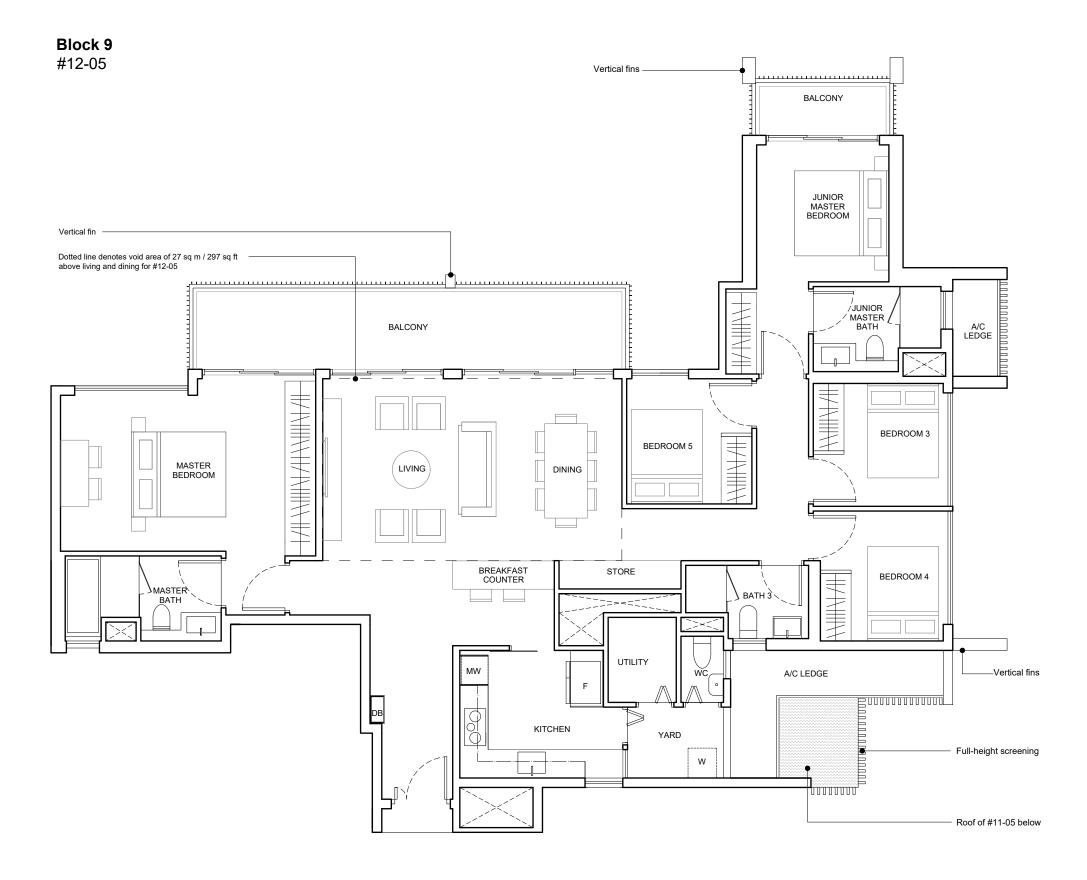
12TH STOREY SITE PLAN

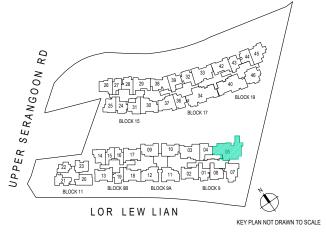
# **PENTHOUSE (5-BEDROOM)**

#### **TYPE PH3**

#### 203 sq m / 2185 sq ft

Including void area of 27 sq m / 291 sq ft above living and dining Approximate 4.10m floor to ceiling height at living and dining





12TH STOREY SITE PLAN